
Space Tech








## Smart arrangement

SpaceTech is at home everywhere where effective work spaces must be created in a flexible manner whilst retaining the representative image. The layout of work spaces guarantees optimum productivity and their attractive design also contributes to a pleasant work climate.



A major feature of the SpaceTech system partition is its fast assembly time. Combined with the short delivery period this means that an area can be partitioned efficiently according to your wishes. Applying SpaceTech means choosing a versatile and functional (glass) solution which is aesthetically and economically sensible in almost any situation. Whether for a functional work area, a luxurious office or an industrial environment, a very wide choice of profiles continuously ensures a suitable and sleek-looking result. The sound-insulating and fire-resistant characteristics can meet high level requirements.

## Specifications

+ Wall thickness 98 mm

+ Wall height  $\leq 8.000 \text{ m}^1 \text{ (max.)}$ 

+ In modules ≤ 3.000 m<sup>1</sup> variable (1.200 m<sup>1</sup> centre-to-centre standard)

+ Weight 2.5 kg/m<sup>2</sup>

3.9 kg/m<sup>2</sup>

indicated weights of the system excludes fill-ins

+ Sound insulation  $\leq$  51 dB + Fire resistance 45 min.

+ Profiling aluminium according to EN755-9

aluminium ceiling profile with integrated picture rail aluminium floor profile with recessed skirting in 3 designs

aluminium profiled coping, smooth design or with plastic insert strip

aluminium corner profiles in a square or rounded design aluminium door profiles in a square or rounded design

+ Flnish EV1 10μ anodised according to Qualanod

powder coating according to Qualicoat

+ Glazing 2-sided 4 to 7 mm glass

+ Panels 12.5 mm plasterboard/ cardboard panel with vinyl wallcovering

12.5 mm plasterboard/ cardboard panel with HPL finish

12 mm. laminated chipboard panel

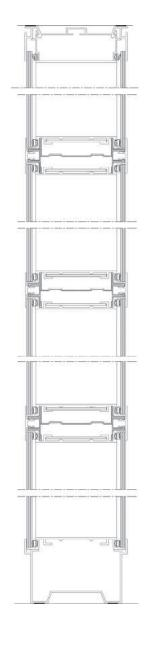
+ Insulation 45 or 60 mm mineral wool + Doors 40 mm. obtuse design

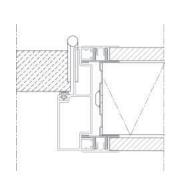
8 to 10 mm toughened safety glass

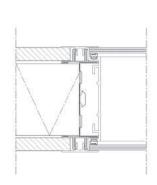
+ Optional LED lighting, desk tops, slats, window film, sliding doors,

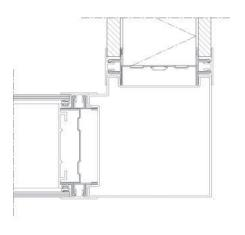
whiteboards, coloured, matt, fire-resistant, sound-insulating

or safety glass, etc.









## Description

Make: Sypla International by

Type: SpaceTech

Non-supporting, demountable and movable double-sided partition system for application as a floor-to-ceiling system partition.

Partition system, thickness 98 mm, consisting of an electro-galvanised steel inner frame and an aluminium frame consisting of connection, corner, window and door profiles in a square and/or rounded design. The system is vertically accentuated by means of omega profiles which are clicked into steel Telelux studs to attach the panels or glazing.





